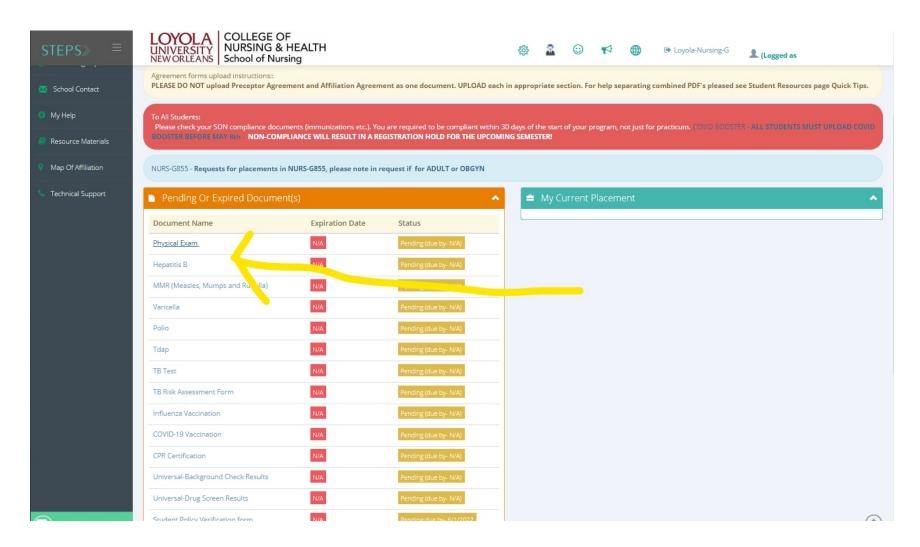
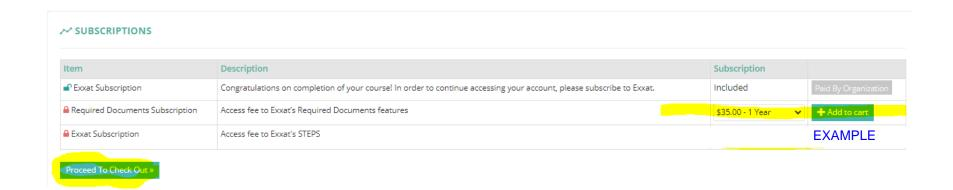
Compliance Requirements (EXXAT)

1) From your Dashboard, click on any item in the <u>Pending or Expired Document(s)</u> list:



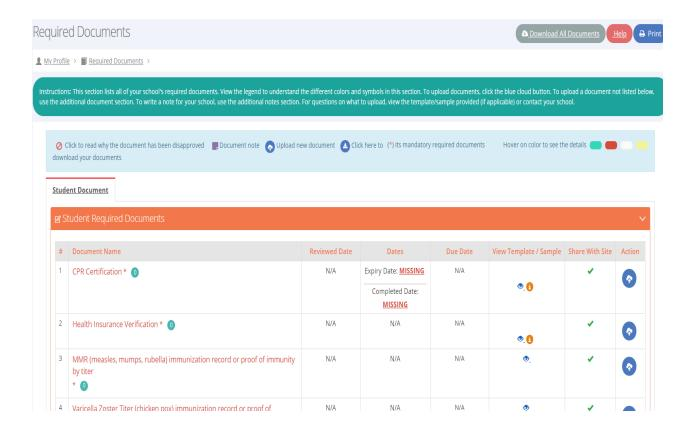
2) This will take you to the subscriptions page:

1) You are only required to pay for the annual \$35.00 annual Access fee (required documents) to upload your School of Nursing compliance documents. You DO NOT need to order the STEPS subscription.





- 18. **Required Documents.** Required documents are a key component of your profile. Your school has a unique list of documents that you must provide including medical records, vaccine records, and more. It's vital that you upload your documents in a timely manner and keep your documents up to date.
 - You can view the list of documents, the status for each document (Approved/Disapproved/In Progress/Pending Approval) and upload those documents here.





b. You can view the "Document Guidelines" placed below the name of the document and complete Document Guidelines are accessible on clicking "more."

#	Document Name	Reviewed Date	Dates	Due Date	View Template / Sample	Share With Site	Action
1	Health insurance * 1 Document Guidelines: Front and back of card to be uploaded Student name should be on the card	8/11/2016	N/A	N/A	N/A	*	•
2	Negative TB test * 1 Document Guidelines: • Proof of the initial 2-step testing plus subsequest annual single-step test restults require more	11/23/2016	Expiry Date: MISSING	N/A	N/A	✓	•

c. To upload a document, click the "blue upload icon" on the right and follow the instructions in the window. Please note that your school may restrict the document format (.png, .jpeg, etc.)





- d. You can also add additional documents not listed in the purple "Additional Documents Uploaded by Student" box.
- e. You can also add any notes in the bottom "Additional Notes" box.

